

## **MODEL TR90G**

(Energy Recovery Ventilators -ERV)





## **Specifications**

Ventilation Type: Static Plate, Heat and Humidity Transfer

Typical Airflow Range: 40-110 CFM

Galvanized Case, Line Voltage, No Line Cord

Unit may be mounted in any orientation and in heated or unheated leastings

Number Motors: Two, 0.03 HP each, totally enclosed, thermally protected

V	Hz	Phase	Input Watts	FLA
120	60	Single	46 @ 90 CFM	0.35

Control Voltage: 115 VAC

Filters: MERV 8, spun polyester media. 9 5/8" x 10 1/2" x 1"

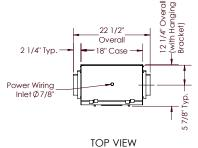
Weight: 36 lbs (unit), 40 lbs (in carton)
Shipping Dimensions: 29" L x 22" W x 15" H

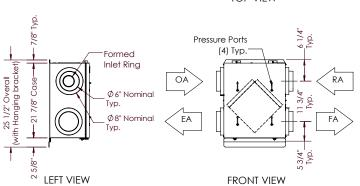
## **Core Performance**

Airflow CFM	ESP in H <sub>2</sub> O	Temp EFF%	Total EFF% Winter*	Total EFF% Summer*
40	0.60	84	74	56
58	0.50	80	69	50
73	0.40	77	65	46
85	0.30	74	62	43
98	0.20	71	59	39
113	0.10	68	56	34

<sup>\*</sup> Contact Factory for HVI certification report for complete certified rating.

## **Dimensions**

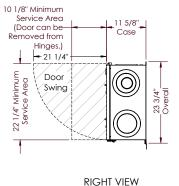




ABBREVIATIONS
EA: Exhaust Air to outside
OA: Outside Air intake
RA: Room Air to be exhausted
FA: Fresh Air to inside

INSTALLATION ORIENTATION
Unit may be installed in any orientation.

NOTE
1. UNLESS OTHERWISE SPECIFIED,
DIMENSIONS ARE ROUNDED TO THE
NEAREST EIGHTH OF AN INCH.



Soler&Palau Ventilation Group