

L400, L500 & L700

Losone Select Ceiling Mount Ventilators

Incredibly reliable. Unbelievably quiet. Offering the CFM choices you need at the lowest sound levels in the industry.

FEATURES:

Grill:

- Conceals interior
- Low profile styling blends with any decor
- Metal, finished with white painted enamel

Blower:

- Low RPM for quiet operation
- Resilient anti-vibration mounts
- Balanced, polymeric, centrifugal blower wheel for quiet, efficient performance
- Permanently lubricated, thermally protected motor
- Plug-in motor rated at 120 VAC
- Designed for continuous operation

Housing:

- Rugged, 20 gauge galvanized steel
- 41/2" x 181/2" duct connector
- 1/2" acoustic insulation inside
- May be installed in ceiling or wall (size permitting)
- 8-position mounting brackets for easy installation and greater adaptability to various mounting requirements
- Automatic backdraft damper located within duct connector
- Factory-shipped in horizontal discharge position easily converted to vertical discharge

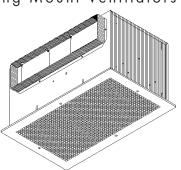
TYPICAL SPECIFICATION:

Ventilator shall have galvanized steel housing insulated with at least 1/2" of acoustic insulation. Housing to have adjustable mounting brackets.

Automatic backdraft damper to be located within duct connector. Duct connector, blower assembly and wiring plate shall be adjustable for either horizontal or vertical installation.

Blower unit shall be removable from housing and will have a polymeric, dynamically balanced centrifugal-type blower wheel. Motor to be permanently lubricated and mounted with resilient anti-vibration mounts. RPM not to exceed number listed for each model.

Air delivery shall be no less and sound levels no greater than listed for each model. All air and sound ratings shall be certified by AMCA. Units to be cULus listed.





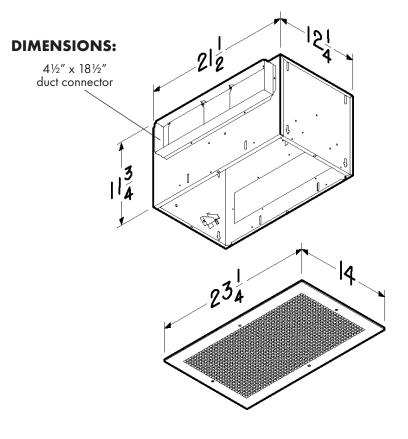
S&P USA Ventilation Systems, LLC., Div. of Soler & Polau Ventilation Group, certifies that the Losone Select Series shown herein are licensed to bear the MMCA Seal. The ratings shown are based on test and procedures performed in accordance with AMCA Publication 211 and AMCA Publication 311 and comply with the requirement of the AMCA Certified Ratings Program.



cULus listed for use over bathtubs and showers when connected to a GFCI protected branch circuit.

WEIGHT:

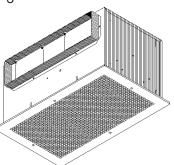
MODEL NO.	SHIPPING WEIGHT
L400	33.8 lbs.
L500	33.8 lbs.
L700	33.9 lbs.







L400, L500 & L700 Losone Select Ceiling Mount Ventilators



PERFORMANCE RATINGS:

AMCA LICENSED PERFORMANCE RATINGS

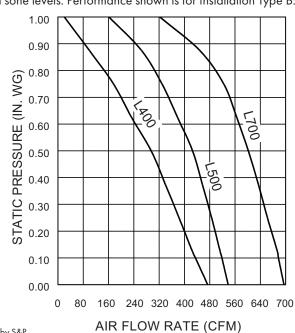
	NOMINAL VOLTAGE	CFM/SONES - AT STATIC PRESSURES (Ps - inches of H2O)									NOMINAL	AMPS @	WATTS		
			0.0″ Ps	.10″ Ps	.125" Ps	.250″ Ps	.375″ Ps	.50″ Ps	.625″ Ps	.750″ Ps	.875″ Ps	1.0″ Ps	RPM	60 Hz	WAIIS
		CFM Hor.	480	442	434	388	344	299	229	182	114	-	725	1.4	146
1.400	120.140	Sones Hor.	2.0	2.4	2.3	2.8	3.3	3.8	4.5	4.8	5.4	-	735		
L400	120 VAC	CFM Ver.	467	428	416	378	335	291	237	170	85	8	- 755	1.4	146
		Sones Ver.	2.3	2.6	2.6	3.0	3.5	4.0	5.1	5.5	5.7	5.9			140
	120 VAC	CFM Hor.	538	520	514	491	463	434	389	339	282	186	810	2.2	232
L500		Sones Hor.	3.0	3.1	3.3	3.6	4.0	4.4	5.0	5.7	6.2	6.7	010		232
1500		CFM Ver.	539	517	512	481	451	418	367	319	247	137	0/5		232
		Sones Ver.	2.9	3.1	3.2	3.4	3.8	4.2	4.8	5.9	6.3	6.4	865	2.2	232
		CFM Hor.	722	704	701	667	640	607	571	534	453	333	960	2.0	313
1700	120 VAC	Sones Hor.	4.5	4.6	4.7	4.8	5.0	5.2	5.6	6.2	7.1	7.2	900	2.9	313
L700	120 VAC	CFM Ver.	708	691	687	658	628	597	560	515	444	312	985	20	212
		Sones Ver.	5.2	5.0	5.0	5.7	5.8	6.1	6.4	7.4	7.1	7.6	705	2.9	313

Performance ratings include the effects of inlet grill and backdraft damper in the airstream. Speed (RPM) shown is nominal. Performance is based on actual speed of test. The sound ratings shown are loudness values in fan sones at 5' (1.5m) in a hemispherical free field calculated per AMCA Std. 301. Values shown are for Installation Type B: free inlet fan sone levels. Performance shown is for Installation Type B: Free inlet, Ducted outlet.



S&P USA Ventilation Systems, LLC., Div. of Soler & Palau Ventilation Group, certifies that the Losone Select Series shown herein are licensed to bear the AMCA Seal. The ratings shown are based on test and procedures performed in accordance with AMCA Publication 211 and AMCA Publication 311 and comply with the requirement of the AMCA Certified Ratings Program.

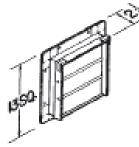
cULus listed for use over bathtubs and showers when connected to a GFCI protected branch circuit. US LISTED





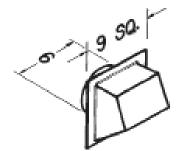


ACCESSORIES Losone Select Series



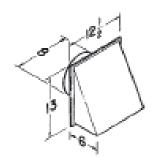
Model 441 Wall Cap

- Gravity dampers
- Collar with birdscreen for attaching 10" round duct
- Steel construction with aluminum louvers



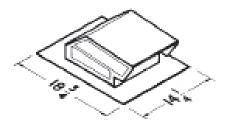
Model 641 Wall Cap

- Aluminum natural finish
- Built-in backdraft damper & birdscreen
- For 6" round duct



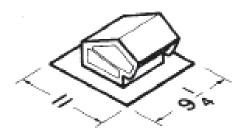
Model 643 Wall Cap

- Aluminum natural finish
- Built-in backdraft damper
- For 8" round duct



Model 634 Roof Cap

- Black electrically bonded epoxy finish
- Built-in backdraft damper & birdscreen
- For 3 1/4" x 10" or up to 8" round duct



Model 636 Roof Cap

- Black electrically bonded epoxy finish
- Built-in backdraft damper & birdscreen
- For 3" or 4" round duct



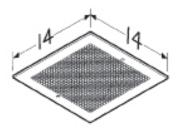


ACCESSORIES Losone Select Series



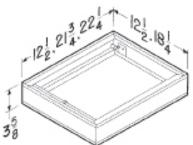
Speed Control

- Adjust speed from 100 to 50%
- 5 amp & 10 amp 120V



Model MG 1 Metal Grille Kit

- White enamel painted steel
- Mounting screws included
- Fits L100, L150, L200, L250 & L300



Models RD1 & RD2 Radiation Dampers

- UL rated for use in 1, 2 or 3 hour rated floor-ceiling, roof-ceiling design Galvanized steel frame
- High temperature, non-asbestos, reinforced fiberthermal fabric
- 212 ° F fusible link

•

•

•

•

•

- Stainless steel negator-type closure spring
 - RD1 (12 1/2" X 12 1/2") fits L100 L300
- RD2 (21 3/4" X 12 1/2") fits L400 L700

OPTIONAL ACCESSORY		LOSON	IE SELECT	T CEILING	LOSONE SELECT IN-LINE/ CABINET				
	COMPATIBILITY CHART			L400 L500	L700	L100L L150L	L200L L250L L300L	L400L L500L L700L	
LE	2727.1 (5 AMP 120V) •	Х	Х	Х		Х			
VARIABLE SPEED CONTROLS	2828.1 (10AMP 120V) ●	х	х	х	х	х	х	х	
Roof Caps	634 ●	Х	Х			Х	Х		
°2° 0°	² ⁰ 636 ●								
WALL CAPS	441 ♦			Х	Х			Х	
	641 •	Х				Х			
	643 •		Х				Х		
S SN	RD 1 🔶	х	Х						
UL RADIATION DAMPERS	RD2 ♦			Х	Х				
RAI D/	RD3 🔶								
METAL GRILLE KIT	MG1●	х	х						
VIBRATION DAMPENING HANGERS (4)	V102 ●	х	х	Х	х	Х	х	Х	
	V104KIT ●	Х	Х	Х	Х	Х	Х	Х	





L400L, L500L & L700L

Losone Select Inline/Cabinet Ventilators

Incredibly reliable. Unbelievably quiet. Offering the CFM choices you need at the lowest sound levels in the industry.

FEATURES:

Blower:

- Low RPM for quiet operation
- Resilient anti-vibration mounts
- Dynamically-balanced, polymeric, centrifugal blower wheel for quiet, efficient performance
- Permanently lubricated, thermally protected motor
- Plug-in motor rated at 120 VAC •
- Designed for continuous operation

Housing:

- Rugged, galvanized steel •
- $4\frac{1}{2}$ " x $18\frac{1}{2}$ " duct connectors
- May be installed in ceiling or wall (size permitting)
- 8-position mounting brackets for easy installation and ٠ greater adaptability to various mounting requirements
- Automatic backdraft damper located within duct connector
- Factory-shipped in horizontal discharge position
- Removable panel allows easy access to the motor without disturbing ductwork

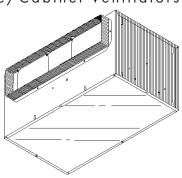
TYPICAL SPECIFICATION:

Ventilator shall have galvanized steel housing. Housing to have adjustable mounting brackets and removable panel to allow access to motor without disturbing ductwork.

Automatic backdraft damper to be located within duct connector. Duct connector, blower assembly and wiring plate shall be adjustable for either horizontal or vertical installation.

Blower unit shall be removable from housing and will have a polymeric, dynamically balanced centrifugal-type blower wheel. Motor to be permanently lubricated and mounted with resilient anti-vibration mounts. RPM not to exceed number listed for each model.

Air delivery shall be no less and sound levels no greater than listed for each model. All air and sound ratings shall be certified by AMCA. Units to be cULus listed.





S&P USA Ventilation Systems, LLC., Div. of Soler & Palau Ventilation Group, certifies that the Losone Select Series shown herein are licensed to bear the SOUND AMCA Seal. The ratings shown are based on test and procedures performed in accordance with AMCA Publication 211 and AMCA Publication 311 and comply with the requirement of the AMCA Certified Ratings Program.

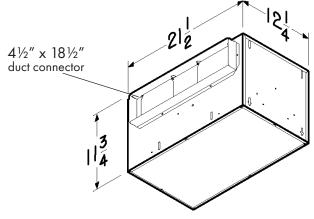


NATIONAL INC.® 3	Kalings

MODEL NO.	SHIPPING WEIGHT
L400L	33.9 lbs.
L500L	33.9 lbs.
L700L	34.0 lbs.

DIMENSIONS:

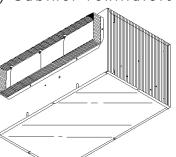
WEIGHT:







L400L, L500L & L700L Losone Select Inline/Cabinet Ventilators



PERFORMANCE RATINGS:

AMCA LICENSED PERFORMANCE RATINGS

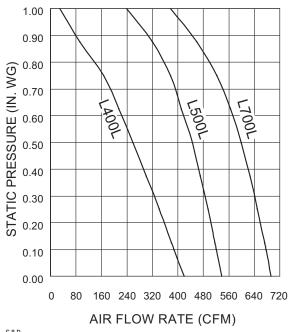
	NOMINAL		CFM/SONES - AT STATIC PRESSURES (Ps - inches of H2O)									NOMINAL	AMPS@	WATTS	
	VOLTAGE		0.0″ Ps	.10″ Ps	.125″ Ps	.250″ Ps	.375″ Ps	.50″ Ps	.625″ Ps	.750″ Ps	.875″ Ps	1.0″ Ps	RPM	60 Hz	WAI13
		CFM St. Thr.	450	415	406	360	313	271	223	167	90	6	775	1.4	144
L400L	120 VAC	Sones St. Thr.	1.4	1.6	1.6	1.9	2.2	2.6	2.9	3.4	3.6	3.9	775		146
L400L	120 VAC	CFM Rt. Ang.	442	415	408	372	336	296	239	193	111	28	875	1.4	146
		Sones Rt. Ang.	1.6	1.7	1.7	2.0	2.4	2.6	3.1	3.4	3.9	4.1	075		140
		CFM St. Thr.	546	526	519	496	472	447	407	364	306	232	890	2.2	232
L500L	120 VAC	Sones St. Thr.	2.4	2.4	3.4	3.7	3.9	3.8	3.9	4.0	4.3	4.3	090		252
LJUUL	120 VAC	CFM Rt. Ang.	528	516	513	494	470	446	415	389	334	247	990		232
		Sones Rt. Ang.	2.9	3.8	3.4	3.7	3.5	3.6	3.9	4.0	4.2	4.4	990	2.2	232
		CFM St. Thr.	704	686	681	656	631	604	575	533	480	412	1090	2.9	313
L700L	120 VAC	Sones St. Thr.	3.6	3.8	3.7	3.9	4.0	4.2	4.3	4.4	4.7	5.0	1090	2.7	313
	120 VAC	CFM Rt. Ang.	680	667	663	644	621	594	557	513	440	342	1205	2.0	313
		Sones Rt. Ang.	5.0	5.0	5.0	5.3	5.2	5.1	5.3	5.5	5.4	5.5	1205	2.9	313

Performance ratings include the effects of backdraft damper in the airstream. Speed (RPM) shown is nominal. Performance is based on actual speed of test. The sound ratings shown are loudness values in fan sones at 5' (1.5m) in a hemispherical free field calculated per AMCA Std. 301. Values shown are for Installation Type D: Ducted inlet, Ducted outlet. Ratings do not include the effect of duct end correction. Performance ratings include the effects of 18 feet of round inlet duct and, if needed, a rectangular to round duct transition in the airstream. Performance shown is for Installation Type D: Ducted inlet, Ducted outlet.



S&P USA Ventilation Systems, LLC., Div. of Soler & Palau Ventilation Group, certifies that the Losone Select Series shown herein are licensed to bear the SOUND AMCA Seal. The ratings shown are based on test and AMCA Seal. The ratings shown are based on test and procedures performed in accordance with AMCA Publication 211 and AMCA Publication 311 and comply with the requirement of the AMCA Certified Ratings Program.

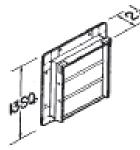














Model 441 Wall Cap

- Gravity dampers
- Collar with birdscreen for attaching 10" round duct
- Steel construction with aluminum louvers



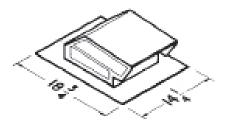
Model 641 Wall Cap

- Aluminum natural finish
- Built-in backdraft damper & birdscreen
- For 6" round duct




Model 643 Wall Cap

- Aluminum natural finish
- Built-in backdraft damper
- For 8" round duct



Model 634 Roof Cap

- Black electrically bonded epoxy finish
- Built-in backdraft damper & birdscreen
- For 3 1/4" x 10" or up to 8" round duct



Model 636 Roof Cap

- Black electrically bonded epoxy finish
- Built-in backdraft damper & birdscreen
- For 3" or 4" round duct






ACCESSORIES Losone Select Series



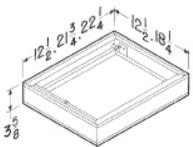
Speed Control

- Adjust speed from 100 to 50%
- 5 amp & 10 amp 120V



Model MG 1 Metal Grille Kit

- White enamel painted steel
- Mounting screws included
- Fits L100, L150, L200, L250 & L300



Models RD1 & RD2 Radiation Dampers

- UL rated for use in 1, 2 or 3 hour rated floor-ceiling, roof-ceiling design Galvanized steel frame
- High temperature, non-asbestos, reinforced fiberthermal fabric
- 212 ° F fusible link

•

•

•

•

•

- Stainless steel negator-type closure spring
 - RD1 (12 1/2" X 12 1/2") fits L100 L300
- RD2 (21 3/4" X 12 1/2") fits L400 L700

OPTIONAL ACCESSORY		LOSON	IE SELEC	T CEILING	LOSONE SELECT IN-LINE/ CABINET				
	COMPATIBILITY CHART			L400 L500	L700	L100L L150L	L200L L250L L300L	L400L L500L L700L	
DLS	2727.1 (5 AMP 120V) •	Х	Х	Х		Х			
VARIABLE SPEED CONTROLS	2828.1 (10AMP 120V) •	х	х	х	x	х	x	х	
Roof Caps	634 ●	Х	Х			Х	Х		
°2° 0°	636 ●								
WALL CAPS	441 ♦			Х	Х			Х	
	641 ●	Х				Х			
<i></i>	643 •		Х				Х		
N SN	RD1 ♦	х	x						
UL RADIATION DAMPERS	RD2 ♦			Х	Х				
RA DV	RD3 🔶								
METAL GRILLE KIT	MG1●	х	х						
VIBRATION DAMPENING HANGERS (4)	V102 ●	х	х	Х	х	х	х	х	
	V104KIT ●	Х	х	х	х	Х	x	х	

